

# GREENWAYS ESTATE MANOR HOUSE FLOOR PLANS





SOUTHERN SUBURBS 021 671 0258



## COMPANY PARTICULARS

Established in 2002, DG Properties has proven to be a true real estate success story. The DG name has become synonymous with the proficient and effective marketing and selling of premium grade properties in Cape Town and particularly the sought-after Atlantic Seaboard. DG currently have offices in high profile positions in Sea Point and Southern Suburbs.

DG Properties prides itself on its unique and focused approach to marketing and sales, providing a comprehensive and tailored solution to ensure that sales occur at the optimum price within a compressed space of time. The company utilizes an evolved and distinctive sales force of highly adept and skilled sales agents who are selected for their extensive experience, professionalism and successful track records.

Headed by Managing Director Alexa Horne, DG Properties has a dedicated in-house marketing department ensuring that focused and specialized marketing strategies are implemented. The powerful proprietary DG database combined with its eye-catching and prominent advertising, both in print and digital media, together with our visible network of sales offices support our strong performance on the Western Cape's Atlantic Seaboard, Southern Suburbs, Western Seaboard and surrounding areas.

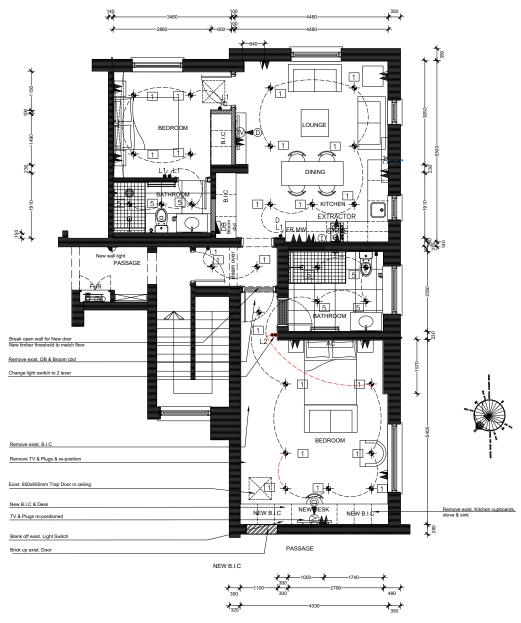
DOGON GROUP (PTY) LTD REGISTRATION NO: 2002/020365/07 REGISTERED WITH THE PPRA - FFC No. F110941 ALEXA HORNE (MANAGING DIRECTOR) P O BOX 605 SEA POINT 8060 THE KINGS, 101 REGENT ROAD SEA POINT, SOUTH AFRICA TEL +27 21 433 2580 FAX +27 21 433 2781

# SALES AGENT



TONY BREDENKAMP
083 602 6113
tony@dgproperties.co.za
Registered with the PPRA - Full Status Agent - FFC No. 0373080

SOUTHERN SUBURBS 021 671 0258



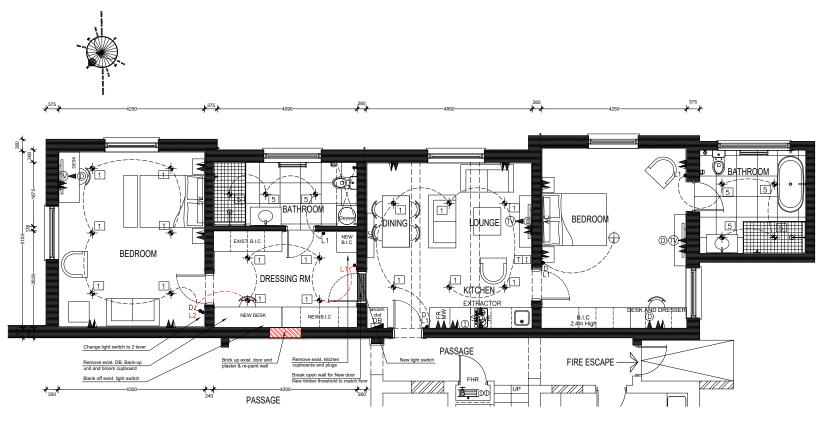
COMBINED SECTION 11 &12: (Iris & Silvertree) FLOOR LAYOUT

SCALE: 1:50

LIGHTING LEGEND					
DESCRIPTION:	'Lights by Linea' CODE:				
1 NEW DOWNLIGHTER	LRD 36				
2 NEW PENDANT	PEN 715BLK				
3 NEW LED BULKHEAD FITTING	CF367 LED POLYCARBONATE				
4 NEW BULKHEAD FITTING	OHIO - ROUND				
5 NEW DOWNLIGHTER	LRD 52				
6 NEW WALL LIGHT	ADRAY WL				
7 NEW EXTERNAL FOOTLIGHT	TAJ CTC				
8 NEW WALL SCONCE	RW133 ARUM				
9 REFURBISH EXIST. CHANDELIER AS PER REFURB LIGHT SCHEDULE					
10 REFURBISH EXIST, CHANDELIE	10 REFURBISH EXIST. CHANDELIER AS PER REFURB LIGHT SCHEDULE				
11 NEW PENDANT FITTING	WRGDO25 DOME WOVEN PEN				
12 REFURB EXIST. LIBRARY CHAP	NDELIER AS PER REFURB LIGHT SCHEDULE				
	NCES AS PER REFURB LIGHT SCHEDULE				
14 REFURB EXIST. CHANDELIER	(FITTING T.B.C) AS PER REFURB LIGHT SCHEDULE				
15 REFURB EXIST, CHANDELIER	(FITTING T.B.C) AS PER REFURB LIGHT SCHEDULE				
16 REFURB EXIST. CHANDELIER	(FITTING T.B.C) AS PER REFURB LIGHT SCHEDULE				
17 WHITE UP/DOWN EXTERIOR F	ITTING METRO TWIN				
18 REFURB EXIST. SCONCES FRO	DM ROOMS AS PER REFURB LIGHT SCHEDULE				

### ELECTRICAL LEGEND

MEASUREMENTS ARE FROM FFL TO UNDERSIDE OF FITTING		
**	NEW STANDARD PLUG(Height as indicated	
Δ	SINGLE PLUG (Height as indicated)	
∆w	WATERPROOF PLUG POINT @ 300 AFFL	
STOVE	STOVE CONNECTION @ 300 AFFL	
L1 🕽	1 LEVER LIGHT SWITCH @1100	
L2 🛊	2 LEVER LIGHT SWITCH @1100	
L3	3 LEVER LIGHT SWITCH @1100	
LL1 🌡	1 LEVER LIGHT SWITCH-2WAY @1100	
LL2	2 LEVER LIGHT SWITCH-2WAY @1100	
LL3	3 LEVER LIGHT SWITCH-2WAY @1100	
D 🏲	DIMMER SWITCH @1100	
+	RECESSED DOWN LIGHTER	
$\oplus$	FLUSH MOUNTED CEILING LIGHT	
•	SUSPENDED CEILING LIGHT	
<b>A</b>	WALL LIGHT — as indicated	
¥	WATERPROOF LIGHT	
#	FLUORESCENT LIGHT	
® <b>≠</b> ®	TELEVISION + DATA	
ΤI	TELEPHONE / INTERCOM	
M	METER	
DB	DISTRIBUTION BOARD	
<b>①</b>	ISOLATOR @ 1100 AFFL	



COMBINED SECTION 2 & 3: (Rose & Protea) FLOOR LAYOUT

SCALE: 1:50

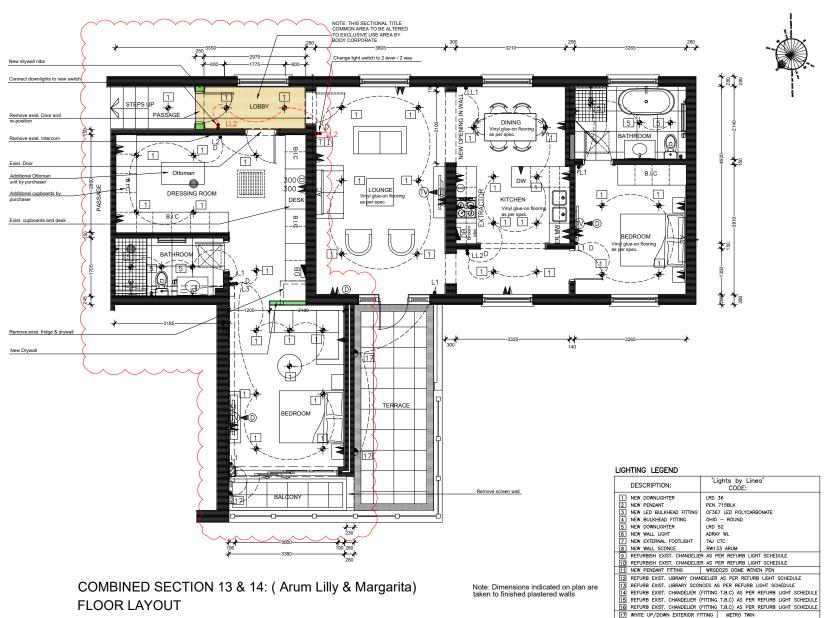
Note: Dimensions indicated on plan are taken to finished plastered walls

#### LIGHTING LEGEND

DESCRIPTION:	'Lights by Linea' CODE:				
NEW DOWNLIGHTER	LRD 36				
2 NEW PENDANT	PEN 715BLK				
3 NEW LED BULKHEAD FITTING	CF367 LED POLYCARBONATE				
4 NEW BULKHEAD FITTING	OHIO - ROUND				
5 NEW DOWNLIGHTER	LRD 52				
6 NEW WALL LIGHT	ADRAY WL				
7 NEW EXTERNAL FOOTLIGHT	TAJ CTC				
8 NEW WALL SCONCE	RW133 ARUM				
9 REFURBISH EXIST, CHANDELIE	9 REFURBISH EXIST, CHANDELIER AS PER REFURB LIGHT SCHEDULE				
10 REFURBISH EXIST. CHANDELIE	10 REFURBISH EXIST. CHANDELIER AS PER REFURB LIGHT SCHEDULE				
11 NEW PENDANT FITTING	WRGDO25 DOME WOVEN PEN				
12 REFURB EXIST. LIBRARY CHAP	NDELIER AS PER REFURB LIGHT SCHEDULE				
13 REFURB EXIST. LIBRARY SCOI	NCES AS PER REFURB LIGHT SCHEDULE				
14 REFURB EXIST, CHANDELIER	(FITTING T.B.C) AS PER REFURB LIGHT SCHEDULE				
15 REFURB EXIST. CHANDELIER	(FITTING T.B.C) AS PER REFURB LIGHT SCHEDULE				
16 REFURB EXIST, CHANDELIER	(FITTING T.B.C) AS PER REFURB LIGHT SCHEDULE				
17 WHITE UP/DOWN EXTERIOR F	ITTING METRO TWIN				
18 REFURB EXIST. SCONCES FRO	OM ROOMS AS PER REFURB LIGHT SCHEDULE				

#### ELECTRICAL LEGEND

MEASU TO UN	MEASUREMENTS ARE FROM FFL TO UNDERSIDE OF FITTING		
<b>AA</b>	NEW STANDARD PLUG(Height as indicated)		
<b>A</b>	SINGLE PLUG (Height as indicated)		
∆w	WATERPROOF PLUG POINT @ 300 AFFL		
STOVE	STOVE CONNECTION @ 300 AFFL		
L1 🌡	1 LEVER LIGHT SWITCH @1100		
L2 🖢	2 LEVER LIGHT SWITCH @1100		
L3	3 LEVER LIGHT SWITCH @1100		
LL1 🌡	1 LEVER LIGHT SWITCH-2WAY @1100		
LL2	2 LEVER LIGHT SWITCH-2WAY @1100		
LL3	3 LEVER LIGHT SWITCH-2WAY @1100		
D.	DIMMER SWITCH @1100		
+	RECESSED DOWN LIGHTER		
$\oplus$	FLUSH MOUNTED CEILING LIGHT		
•	SUSPENDED CEILING LIGHT		
4	WALL LIGHT — as indicated		
*	WATERPROOF LIGHT		
-	FLUORESCENT LIGHT		
(f) <b>⊲</b> (0	TELEVISION + DATA		
ΤI	TELEPHONE / INTERCOM		
M	METER		
DB	DISTRIBUTION BOARD		
<b>①</b>	ISOLATOR 9 1100 AFFL		



SCALE: 1:50

#### ELECTRICAL LEGEND

MEASUREMENTS ARE FROM FFL TO UNDERSIDE OF FITTING		
<b>A</b> A	NEW STANDARD PLUG(Height as indicated)	
<b>A</b>	SINGLE PLUG (Height as indicated)	
∆w	WATERPROOF PLUG POINT @ 300 AFFL	
STOVE	STOVE CONNECTION @ 300 AFFL	
L1 🌡	1 LEVER LIGHT SWITCH @1100	
L2 🕽	2 LEVER LIGHT SWITCH @1100	
L3	3 LEVER LIGHT SWITCH @1100	
LL1 🌡	1 LEVER LIGHT SWITCH-2WAY @1100	
LL2	2 LEVER LIGHT SWITCH-2WAY @1100	
LL3	3 LEVER LIGHT SWITCH-2WAY @1100	
D.	DIMMER SWITCH @1100	
+	RECESSED DOWN LIGHTER	
$\oplus$	FLUSH MOUNTED CEILING LIGHT	
•	SUSPENDED CEILING LIGHT	
▲	WALL LIGHT - as indicated	
*	WATERPROOF LIGHT	
-	FLUORESCENT LIGHT	
(n) <b>√</b> (0)	TELEVISION + DATA	
TI	TELEPHONE / INTERCOM	
M	METER	
B	DISTRIBUTION BOARD	
Θ	ISOLATOR @ 1100 AFFL	

18 REFURB EXIST. SCONCES FROM ROOMS AS PER REFURB LIGHT SCHEDULE